

Communication Address :

Solara Active Pharma Sciences Limited "Batra Centre"

No. 28, Sardar Patel Road, Post Box 2630 Guindy, Chennai - 600 032, India Tel : +91 44 43446700, 22207500

Fax: +91 44 22350278

October 30, 2018

The BSE Limited Phiroze Jeejeebhoy Towers Dalal Street, Mumbai – 400 001

Scrip Code: 541540

Dear Sir / Madam,

Sub: Outcome of Board Meeting

The National Stock Exchange of India Limited Exchange Plaza, Bandra-Kurla Complex Bandra (E), Mumbai – 400 051

Scrip Code: SOLARA

Pursuant to Regulation 33 of SEBI (Listing Obligations and Disclosure Requirements) Regulation, 2015, the Board of Directors at its meeting held earlier in the day have approved the Unaudited financial results of the Company for the quarter and half year ended September 30, 2018.

A copy of the unaudited financial results of the Company for the quarter and half year ended September 30, 2018 along with Limited Review Report issued by the Statutory Auditors of the Company and the press release on the same is attached.

We are arranging to publish the financial results in the newspapers.

The Board Meeting commenced at 10.00 a.m. and concluded at 12-15 f.m.

You are requested to take the same on record.

Thanking you,

Yours faithfully,

For Solara Active Pharma Sciences Limited

S. Murali Krishna Company Secretary

Encl.: as above



Deloitte Haskins & Sells LLP

Chartered Accountants Prestige Trade Tower, Level 19 46, Palace Road, High Grounds Bengaluru - 560 001 Karnataka, India

Tel: +91 80 6188 6000 Fax: +91 80 6188 6011

INDEPENDENT AUDITOR'S REVIEW REPORT ON REVIEW OF INTERIM FINANCIAL RESULTS

TO THE BOARD OF DIRECTORS OF SOLARA ACTIVE PHARMA SCIENCES LIMITED

1. We have reviewed the accompanying Statement of Consolidated Unaudited Financial Results of SOLARA ACTIVE PHARMA SCIENCES LIMITED ("the Parent") and its subsidiaries (the Parent and its subsidiaries together referred to as "the Group"), for the quarter and half year ended September 30, 2018 ("the Statement"), being submitted by the Parent pursuant to the requirement of Regulation 33 of the SEBI (Listing Obligations and Disclosure Requirements) Regulations, 2015, as modified by Circular No. CIR/CFD/FAC/62/2016 dated July 5, 2016.

This Statement which is the responsibility of the Parent's Management and approved by the Board of Directors, has been prepared in accordance with the recognition and measurement principles laid down in Indian Accounting Standard 34 "Interim Financial Reporting" ("Ind AS 34"), prescribed under Section 133 of the Companies Act, 2013 read with relevant rules issued thereunder and other accounting principles generally accepted in India. Our responsibility is to issue a report on the Statement based on our review.

- 2. We conducted our review of the Statement in accordance with the Standard on Review Engagements (SRE) 2410 "Review of Interim Financial Information Performed by the Independent Auditor of the Entity", issued by the Institute of Chartered Accountants of India. This Standard requires that we plan and perform the review to obtain moderate assurance as to whether the Statement is free of material misstatement. A review is limited primarily to inquiries of Parent personnel and analytical procedures applied to financial data and thus provides less assurance than an audit. We have not performed an audit and, accordingly, we do not express an audit opinion.
- 3. The Statement includes the results of the Parent and the following subsidiaries:

Sl.	Name of the entities
No.	
1	Strides Chemicals Private Limited
2	Sequent Penems Private Limited
3	Chemsynth Laboratories Private Limited
4	Shasun USA Inc.



Deloitte Haskins & Sells LLP

- 4. We did not review the interim financial results of 1 subsidiary included in the consolidated unaudited financial results, whose interim financial results reflect total assets of Rs. 15,004 Lakhs as at September 30, 2018, total revenues of Rs. 726 Lakhs, total profit after tax of Rs. 180 Lakhs and total comprehensive income of Rs. 180 Lakhs for the quarter and half year ended September 30, 2018, as considered in the consolidated unaudited financial results.

 The interim financial results has been reviewed by other auditor whose report has been furnished to us by the Management and our report on the Statement, in so far as it relates to the amounts and disclosures included in respect of this subsidiary, is based solely on the report of the other auditor.
- 5. The consolidated financial results includes the interim financial information of 3 subsidiaries which have not been audited / reviewed by their auditors, whose interim financial results reflect total assets of Rs. 2613 Lakhs as at September 30, 2018, total revenues of Rs. 17 Lakhs and Rs. 33 Lakhs, total loss after tax of Rs. 62 Lakhs and Rs. 103 Lakhs and total comprehensive loss of Rs. 62 Lakhs and Rs. 103 Lakhs for the quarter and half year ended September 30, 2018, respectively, as considered in the consolidated unaudited financial results. These interim financial information of such subsidiaries have been furnished to us by the Management and our report on the Statement, in so far as it relates to the amounts and disclosures included in respect of these subsidiaries, is based solely on such interim financial information. In our view and as per the explanations given to us by the Management, these are not material to the Group.
- 6. Based on our review conducted as stated above and based on the consideration of the reports of the other auditor referred to in paragraph 4 above, nothing has come to our attention that causes us to believe that the accompanying Statement prepared in accordance with the aforesaid Indian Accounting Standards and other accounting principles generally accepted in India, read with Note 2 of the accompanying Statement, has not disclosed the information required to be disclosed in terms of Regulation 33 of the SEBI (Listing Obligations and Disclosure Requirements) Regulations, 2015, as modified by Circular No. CIR/CFD/FAC/62/2016 dated July 5, 2016, including the manner in which it is to be disclosed, or that it contains any material misstatement.

For Deloitte Haskins & Sells LLP

Chartered Accountants

(Firm's Registration No. 117366W/W-100018)

Sathya P. Koushik

Partner

Membership No. 206920

BENGALURU, October 30, 2018



SOLARA ACTIVE PHARMA SCIENCES LIMITED
Regd. Office: No. 201 Devavrata, Sector 17, Vashl, Navi Mumbal 400 703. Corp. Office: No 28, Sardar Patel Road, Guindy, Chennai - 600 032

STATEMENT OF CONSOLIDATED UNAUDITED FINANCIAL RESULTS FOR THE QUARTER AND HALF YEAR ENDED SEPTEMBER 30, 2018

(Rs. In Lakhs except per share data)

				(NS. III EURIS CX	cept per share aara)
SI. No.	Parlicutars	3 months ended	Preceding 3 months ended	Year to date figures for current period ended	Previous Financial Year ended
		30.09.2018	30.06.2018	30.09.2018	31.03.2018
		UNAUDITED	UNAUDITED	UNAUDITED	AUDITED (Refer note 3)
					(Ketel Hole 3)
l 1	Continuing operations	34,233	30,281	64,514	52,097
- 1	Revenue from operations	139	48	187	245
	Other income	34,372	30,329	64,701	52,342
ın	Total Income (I + II)	- 7,0.2			
	Expenses	17 F00	10.157	35,679	27,420
	(a) Cost of materials consumed	17,522 126	18,157 86	212	405
	(b) Purchases of stock-in-trade	(42)	(3,059)	(3,101)	(644)
	(c) Changes in inventories of finished goods, work-in-progress and stock-in-trade	[42]	(5,037)	(0,701)	(5)
	(d) Employee benefits expense	4,605	4,275	8,880	6,751
	(e) Finance costs	1,994	1,822	3,816	2,514
	(f) Depreciation and amortisation expense	1,937	1,911	3,848	3,398
	(g) Other expenses	7,212	6,212	13,424	11,915
	Total expenses (IV)	33,354	29,404	62,758	51,759
ν	Profit/(loss) before exceptional items and tax (III - IV)	1,018	925	1,943	583
٧I	Tax expense				146
	- Current tax	190	206	(333)	145 (159)
. 1	- Deferred lax	(127)	(206)	(333)	(14)
	Total tax expense (VI)	63 955	925	1,880	597
ΛII	Profit/(loss) after tax from continuing operations (V -VI)	755	723	1,000	
	Discontinued operations	(100)	(668)	(768)	[563]
	- Prolit/(loss) from discontinued operations (Refer Note 4) - Tax expense of discontinued operations	-	- (555)		·
VIII	- lax expense of discontinued operations Profil/(loss) after tax from discontinued operations	(100)	(868)	(768)	(563)
ıx	Profit/(loss) for the period (VII + VIII)	855	257	1,112	34
x	Other comprehensive Income			İ	
Â	(i) Items that will not be reclassified to statement of profit and loss	-	-	-	(25)
	(iii) Income tax relating to items that will not be reclassified to statement of profit and	-	-	-	-
	loss				,
В	(i) Items that may be reclassified to statement of profit and loss	(14)	[8]	(23)	5
	(II) Income tax relating to items that may be reclassified to statement of profit and	-	-		
ļ	loss	(14)	(8)	(23)	(20)
	Total other comprehensive Income for the period (X)		(-,	- '	
χı	Total comprehensive income for the period (IX + X)	841	. 249	1,089	14
	Total Completions to meeting to the period (in 17)		-		
	Profit for the year attributable to:				
	- Equity shareholders of the Company	853	256	1,109	38
	- Non-controlling interests	1	1	2	[4]
				1	
	Other Comprehensive income:				100
	- Equity shareholders of the Company	(14)	[8]	(23)	(20)
	- Non-controlling interests	-	-	_	_
1					
	Total Comprehensive income: - Equity shareholders of the Company	839	248	1,086	18
	- Equity snarenations of the Company - Non-controlling interests	1	i	2	(4
	- Noti-comoling interests				
l	Earnings per equity share (lace value of Rs. 10/- each) (for continuing operations)				
1					
l	(a) Basic (Rs.)	3.87	2.94	1	5.33
1	(b) Dlluted (Rs.)	3.87	2.94	5.73	3.33
1	The table of the same of the same of the same of				
1	Earnings per equity share (face value of Rs. 10/- each) (for discontinued operations)				
1	(a) Basic (Rs.)	(0.41)	{2.71	(3.11)	
	(b) Diluted (Rs.)	(0.41)	I	(3.11)	(5.03
l					
1	Earnings per equity share (face value of Rs. 10/- each) (for total operations)		1		
I	(a) Basic (Rs.)	2.39		1	
-	(b) Diluted (Rs.)	2.39	0.23	2.62	0.30
	See accompanying notes to these Financial Results	1			



SOLARA ACTIVE PHARMA SCIENCES LIMITED
Regd. Office: No. 201 Devavrata, Sector 17, Vashi, Navi Mumbai 400 703. Corp. Office: No 28, Sardar Patel Road, Guindy, Chennai - 600 032

STATEMENT OF CONSOLIDATED UNAUDITED FINANCIAL RESULTS FOR THE QUARTER AND HALF YEAR ENDED SEPTEMBER 30, 2018

	BALANCE SHEET AS AT S	EPTEMBER 30, 2018	(Rs. In Lakhs)
_	Particulars	As at September 30, 2018	As at March 31, 2018
		UNAUDITED	AUDITED
. 1	ASSETS .	ľ	
- 1	Non-current assets	68,443	60,407
	(a) Property, plant and equipment	6,555	7,148
	(b) Capital work in progress	2,984	2,252
- 1	(c) investment properly	35,863	35,857
	(d) Goodwill	10,594	10,077
	(e) Other intangible assets	10,074	
i	(f) Financial assets	117	81
	(i) Investments	3	4
	(ii) Loans	1,089	785
	(iii) Other financial assets (g) Income tax assets (net)	636	270
	(n) Other non-current assets	2,971	4,446
	(II) Other non-content assets		
	Total non-current assets	1,29,255	1,21,327
	Current assets		
	(a) Inventories	21,263	18,766
	(b) Financial assets		
	(i) Trade receivables	20,284	26,252
	(ii) Cash and cash equivalents	575	4,595
	(iii) Other balances with banks	195	106
	(iv) Loans	102	221
	(v) Other financial assets	1,942	1,444
	(c) Other current assets	11,430	9,435
	Total current assets	55,791	60,819
	Total assets	1,85,046	1,82,146
}	EQUITY AND LIABILITIES		
	Equity		
	(a) Equity Share capital	2,467	2,467
	(b) Other equity	73,606	73,930
	Total Equity	76,073	76,397
	Non-controlling interest	451	448
	Liabilities		
	Non-current liabilities		
	(a) Financial liabilifies		0.400
	(i) Borrowings	26,051	24,28
	(ii) Other financial liabilities	25	732
	(b) Provisions	885	
	(c) Deferred tax liabilities (net)	4,409	4,837 1,627
	(d) Other non-current liabilities	1,912	
	Total Non-current liabilities	33,282	31,48
!	Current liabilities		
	(a) Financial liabilities	34,195	33,02
	(i) Borrowings	04,170	
	(iii) Trade payables	222	39
	Total outstanding dues of micro enterprises and small enterprises Total outstanding dues of creditors other than micro enterprises and	24,673	30,88
	small enterprises		
	(iii) Other financial liabilities	14,390	6,95
	(b) Other current liabilities	1,254	2,07
	(c) Provisions	155	12
	(d) Current income tax liabilities	351	35
	Total current liabilities	75,240	73,81
	The state of the s	3 NO 3 R T	1 82 14

Total Liabilities



1,85,046



SOLARA ACTIVE PHARMA SCIENCES LIMITED

Regd. Office: No. 201 Devavrata, Sector 17, Vashi, Navl Mumbai 400 703. Corp. Office: No 28, Sardar Patel Road, Gulndy, Chennal - 600 032

STATEMENT OF CONSOLIDATED UNAUDITED FINANCIAL RESULTS
FOR THE QUARTER AND HALF YEAR ENDED SEPTEMBER 30, 2018

Notes:

- 1 The above results were reviewed by the Audil Committee and approved by the Board of Directors at their meeting held on October 30, 2018. The statutory auditors have carried out limited review of the above results for the quarter ended and half year ended September 30, 2018.
- 2 The Company was incorporated on February 23, 2017 and its first financial year covered the period from February 23, 2017 to March 31, 2018. Further, the Company listed its equity shares on June 27, 2018. Accordingly, as the financial results for the quarter ending June 30 were prepared for the first time in accordance with Regulation 33 of the Securities and Exchange Board of India (Listing Obligations and Disclosures Requirements) Regulations, 2015 (the "Listing Regulations"), the results for the corresponding quarter and half year ended September 30, 2017 are not presented in these results.
- 3 The results for the financial year ended March 31, 2018 mainly comprises of the results of the following business that were acquired during the previous financial year and may not be comparable to the results of the quarter ended and half year ended September 30, 2018

(i) The Company acquired the commodily API business and Human API business wet October 1, 2017 (the Appointed Date) under a Composite Scheme of Arrangement between the Company, Strides Shasun Limited (Strides) and Sequent Scientific Limited (Sequent), which was approved by the NCLT.

In accordance with the terms of the Scheme, the Company allotted 24,674,267 equity shares to the shareholders of Strides and Sequent, as a consideration for the transfer of the above businesses into the Company, in the ratio of 1 equity share of Rs. 10/- each of the Company for every 6 shares of Rs. 10/- each held by the shareholders of Strides, and 1 equity share of Rs. 10/- each of the Company for every 25 shares of Rs. 2/- each held by the shareholders of Sequent, on April 11, 2018, the effect of which was given in the financial statements for the financial year ended March 31, 2018 as on the Appointed Date of the Scheme.

The transfer of the above businesses into the Company during the previous financial year were accounted in accordance with the Ind AS notified under Section 133 of the Act, as on the Appointed Date of the Scheme, as per the requirements of the Scheme.

Upon the Scheme coming into effect, the investments in following entities, held by the respective businesses above, have also been transferred to the Company:

Chemsynth Laboratories Private Limited, India

Sequent Penems Private Limited, India

Shasun USA Inc., USA

During the current quarter ended September 30, 2018, the initial accounting in respect of deferred tax on brought forward losses from this business acquisition has been finalised. Pursuant to this finalisation of initial accounting, the Company has restated the balance sheet as at March 31, 2018 in accordance with Ind AS 103 'Business Combinations', as a result of which, the deferred tax liability and goodwill as at March 31, 2018 have been reduced by Rs. 483 Lakhs pursuant to this adjustment.

Accordingly the results of the above businesses included in the previous financial year ended March 31, 2018 reflect only from period October 01, 2017 to March 31, 2018.

(ii) Acquisition of R&D business from Sovizen Life Sciences Private Limited with effect from February 1, 2018.

4 Discontinued operations:

On May 19, 2018, the Board of Directors of the Company have approved for disposal of business operations at Mahad facility. On July 31, 2018, the company has completed the disposal of Mahad facility.

Results of discontinued operations:

(Rs. In Lakhs)

SI.	Particulars	3 months ended	Preceding 3 months ended	Year to date figures for current period ended	Previous Financial Year ended
'''		30.09.2018	30.06.2018	30.09.2018	31.03.2018
├ ─	Total Revenue	964	1,450	2,414	3,944
L	Total expenses	1,064	2,118	3,182	4,507
"	,	(100)	(868)	(768)	(563)
1	Prolit/(loss) before tax (1 - 11)	(,		· -	- 1
l ∨ v	Tax expense Profit/(loss) from discontinued operations (III - IV)	(100)	(868)	(768)	(563)

5 On May 19, 2018, the Board of Directors of the Company have approved for investment by the Company in Strides Chemicals Private Limited. On August 31, 2018, the Company has entered into a share purchase agreement with Strides Pharma Sciences Limited and acquired 100% of the Investments in Strides Chemicals Private Limited for a consideration of Rs. 13,100 Lakhs. Accordingly, the results of the above business reflect only from period September 01, 2018 to September 30, 2018. The impact of acquisition of this business on the results for the quarter and half year ended September 30, 2018 is given below:

SI.	Parliculars	Rs. In Lakhs
No.		726
1	Yotal Revenue	546
, 1	Total expenses	180
l III	Profil/(loss) before tax (I - II)	180
I۷	Tax expense	180
Ιv	Profit/(loss) after tax (III - IV)	100

As on the date of linalisation of these Consolidated unaudited financial results, the initial accounting for the above business combination has not been finalised. Any consequential changes due to finalisation of initial accounting will be recognised in the subsequent period upon such finalisation.

- 6 Effective April 1, 2018, the Group adopted Ind AS 115 "Revenue from Contracts with Customers" using the cumulative catch-up transition method which is applied to contracts that were not completed as of April 1, 2018 (the "transition date"). The application of Ind AS 115 has resulted in decrease in retained earnings as at the transition date in respect of contracts that were not completed as at the said date by Rs. 940 Lakhs. Under the cumulative catch-up approach, the comparitives for the previous periods reported are not required to be restated and hence not comparable.
- 7 In the annual general meeting of the Company held on September 28, 2018, the shareholders have approved the Solara Employee Stock Option Plan, 2018 to create and grant from time to time in one or more tranches, options not exceeding 1,232,000 to employees as determined by the Board of Directors and the Nomination and Remoneration Committee.





SOLARA ACTIVE PHARMA SCIENCES LIMITED

Regd. Office: No. 201 Devayrata, Sector 17, Vashi, Navi Mumbai 400 703.

Corp. Office: No 28, Sardar Patel Road, Guindy, Chennai - 600 032

STATEMENT OF CONSOLIDATED UNAUDITED FINANCIAL RESULTS FOR THE QUARTER AND HALF YEAR ENDED SEPTEMBER 30, 2018

8 The Group's operations relate to only one reportable segment viz Active Pharmaceutical Ingredient (API). Accordingly no separate disclosure of segment information is required.

nation on Standalone Results:

. 9	Information on Standalone Results:				(100 IN COLUMN
SI.	Particulars	3 months ended	Preceding	Year to date figures	Previous Financial
No.			3 months ended	for current period	Year ended
				ended	
		30.09.2018	30.06.2018	30.09.2018	31.03.2018
ı	Total Revenue from continuing operations	33,662	30,324	63,986	52,325
!!	Profit before Tax from continuing operations	920	966	1,886	758
111	Profit after Tax from continuing operations	857	966	1,823	758
IV	Profit/(loss) before Tax from discontinued operations	(100)	(668)	(768)	(563)
V	Profit/(lass) after Tax from discontinued operations	(100)	(668)	(768)	(563)

AARMA S

10 Previous period figures have been regrouped to conform with the classification adopted in these financial results.

For and on behalf of board

Hesh Devendra Managing Director

Place : 8engaluru Date: October 30, 2018

Deloitte Haskins & Sells LLP

Chartered Accountants Prestige Trade Tower, Level 19 46, Palace Road, High Grounds Bengaluru - 560 001 Karnataka, India

Tel: +91 80 6188 6000 Fax: +91 80 6188 6011

INDEPENDENT AUDITOR'S REVIEW REPORT ON REVIEW OF INTERIM FINANCIAL RESULTS

TO THE BOARD OF DIRECTORS OF SOLARA ACTIVE PHARMA SCIENCES LIMITED

1. We have reviewed the accompanying Statement of Standalone Unaudited Financial Results of SOLARA ACTIVE PHARMA SCIENCES LIMITED ("the Company") for the quarter and half year ended September 30, 2018 ("the Statement"), being submitted by the Company pursuant to the requirement of Regulation 33 of the SEBI (Listing Obligations and Disclosure Requirements) Regulations, 2015, as modified by Circular No. CIR/CFD/FAC/62/2016 dated July 5, 2016.

This Statement which is the responsibility of the Company's Management and approved by the Board of Directors, has been prepared in accordance with the recognition and measurement principles laid down in the Indian Accounting Standard 34 "Interim Financial Reporting" ("Ind AS 34"), prescribed under Section 133 of the Companies Act, 2013 read with relevant rules issued thereunder and other accounting principles generally accepted in India. Our responsibility is to issue a report on the Statement based on our review.

- 2. We conducted our review of the Statement in accordance with the Standard on Review Engagements (SRE) 2410 Review of Interim Financial Information Performed by the Independent Auditor of the Entity', issued by the Institute of Chartered Accountants of India. This Standard requires that we plan and perform the review to obtain moderate assurance as to whether the Statement is free of material misstatement. A review is limited primarily to inquiries of Company personnel and analytical procedures applied to financial data and thus provides less assurance than an audit. We have not performed an audit and, accordingly, we do not express an audit opinion.
- 3. Based on our review conducted as stated above, nothing has come to our attention that causes us to believe that the accompanying Statement prepared in accordance with the aforesaid Indian Accounting Standards and other accounting principles generally accepted in India, read with note 2 of the accompanying Statement, has not disclosed the information required to be disclosed in terms of Regulation 33 of the SEBI (Listing Obligations and Disclosure Requirements) Regulations, 2015, as modified by Circular No. CIR/CFD/FAC/62/2016 dated July 5, 2016, including the manner in which it is to be disclosed, or that it contains any material misstatement.

For Deloitte Haskins & Sells LLP

Chartered Accountants

(Firm's Registration No. 117366W/W-100018)

Sathya P. Koushik

Partner

Membership No. 206920

BENGALURU, October 30, 2018



SOLARA ACTIVE PHARMA SCIENCES LIMITED Regd. Office: No. 201 Devavrata, Sector 17, Vasht, Navi Mumbai 400 703. Corp. Office: No 28, Sardar Patel Road, Guindy, Chennai - 600 032

STATEMENT OF STANDALONE UNAUDITED FINANCIAL RESULTS FOR THE QUARTER AND HALF YEAR ENDED SEPTEMBER 30, 2018

(Rs. in Lakhs except per share data)

		······································		Year to date figures	Previous Financial
	•	3 months ended	Preceding 3 months ended	for current period ended	Year ended
Sl.	Particulars	30.09.2018	30.06.2018	30.09.2018	31.03.2018
31,	Tallistias	UNAUDITED	UNAUDITED	UNAUDITED	AUDITED
					(Refer note 3)
	Continuing operations				
1	Revenue from operations	33,641	30,281	63,922	52,097
Ц	Other income	21	43	64	228
111	Total income (I + !!)	33,662	30,324	63,986	52,325
ıv	Expenses				
''	(a) Cost of materials consumed	17,364	18.157	35.521	27,415
	(b) Purchases of stock-in-trade	126	86	212	405
	(c) Changes in inventories of finished goods, work-in-progress and stock-in-trade	(149)	(3,059)	(3,208)	(644)
	(d) Employee benefits expense	4,521	4,237	8,758	6,654
	(e) Finance costs	1,994	1,822	3,816	2,513
	(f) Depreciation and amortisation expense	1,878	1,903	3,781	3,383
	(g) Other expenses	7,008	6,212	13,220	11,841
	Total expenses (IV)	32,742	29,358	62,100	51,567
Ιv	Profit/(loss) before tax (III - IV)	920	966	1,886	758
VI	Tax expense				
	- Current tax	190	206	396	159
	- Deferred tax	(127)	(206)	(333)	(159)
	Total tax expense (VI)	63	-	63	-
VII	Profil/(loss) after tax from continuing operations (V -VI)	857	966	1,823	758
-	Discontinued operations				
	- Profil/(loss) from discontinued operations (Refer Note 4)	(100)	(668)	(768)	(563)
l	- Tax expense of discontinued operations	-	-	-	-
VIII	Profit/(loss) after tax from discontinued operations	(100)	(868)	(768)	(563)
ıχ	Profit/(loss) for the period (VII + VIII)	757	298	1,055	195
х	Other comprehensive income/(loss)				
А	(i) Items that will not be reclassified to statement of profit and loss	-	-	-	(25)
	(ii) Income tax relating to items that will not be reclassified to statement of profit and loss	-	-	-	-
8	(i) Items that may be reclassified to statement of profit and loss	-	-		-
	(ii) Income tax relating to items that may be reclassified to statement of profit and loss		-	-	-
					(25)
l	Total other comprehensive income/(loss) for the period (X)	-	-	-	(23)
l			298	1,055	170
XI.	Total comprehensive income for the period (IX + X)	757	278	1,055	170
l					
l	Earnings per equily share (face value of Rs. 10/- each) (for continuing operations)		2.10	5.50	6.77
	(a) Basic (Rs.)	2.40	3.10 3.10	5.50	6.77
	(b) Diluted (Rs.)	2.40	3.10	3.30	0.77
l	Earnings per equity share (face value of Rs. 10/- each) (for discontinued operations)				
I	(a) Paula (Pe)	(0.41)	{2.71}	(3.11)	(5.03)
l	(a) Bosic (Rs.) (b) Diluted (Rs.)	(0.41)		[3.11]	(5.03)
I	(a) Diluted (kg/)		,=,,,]	
l	Earnings per equity share (face value of Rs. 10/- each) (for total operations)				
I	(a) Basic (Rs.)	2.00	0.40	2.39	1.74
I	(a) Basic (ks.) (b) Diluted (Rs.)	2.00	0.40	2.39	1.74
l	Int printed lead				
	See accompanying notes to these Financial Results				
	see describational inters to make processing	·			<u> </u>





SOLARA ACTIVE PHARMA SCIENCES LIMITED Regd. Office: No. 201 Devavrata, Sector 17, Vashl, Navi Mumbal 400 703. Corp. Office: No 28, Sardar Patel Road, Guindy, Chennai - 600 032

STATEMENT OF STANDALONE UNAUDITED FINANCIAL RESULTS FOR THE QUARTER AND HALF YEAR ENDED SEPTEMBER 30, 2018 BALANCE SHEET AS AT SEPTEMBER 30, 2018

(Rs. In Lakhs)

	· · · · ·	(NS. III EGINI
Particulars	As at September 30, 2018	As al March 31, 2018
		AUDITED
	UNAUDITED	AUDITED
ASSETS		
Non-current assets	59,927	59,745
(a) Properly, plant and equipment		7,03
(b) Capital work in progress	6,148	59
(c) Investment property	584	35.83
(d) Goodwill	35,838	10,07
(e) Other intangible assets	10,096	10.07
(f) Financial assets		1,85
(i) Investments	14,989	1,00
(ii) Loans	3	
(iii) Other financial assets	975	78
(g) Income tax assets (net)	401	26
(h) Other non-current assets	1,931	4.64
Total non-current assets	1,30,892	1,20,83
Current assets	19,891	18.76
(a) Inventories	17,071	10,70
(b) Financial assets	19,297	26,33
(I) Trade receivables		4,58
(II) Cash and cash equivalents	344	10
(iii) Other balances with banks	107	22
(iv) Loans	102	
(v) Other financial assets	1,695	1,43
(c) Other current assets	10,767	9.43
Total current assets	52,203	60,88
	1,83,095	1,81,71
Total assets	1,00,075	,,,,,,,
EQUITY AND LIABILITIES		
Equity	2,467	2.46
(a) Equity Share capital	74,170	74,5
(b) Other equity	76,637	76,91
Total Equity	70,037	1 20,71
Liabillies .		1
Non-current liabilities		
(a) Financial liabilifies		
(i) Borrowings	26,052	24.2
(b) Provisions	859	73
(c) Deferred tax liabilities (net)	4,416	4,8
(d) Other non-current liabilities	1,880	1,6
	33,207	31.44
Total Non-current liabilities		T
Current IIabilities		
(a) Financial liabilities	34,195	33.0
(i) Boπowings	34,173	00,0
(ii) Trade payables	222	3
Total outstanding dues of micro enterprises and small enterprises	1	30.8
Total outstanding dues of creditors other than micro enterprises and small	23,351	30.8
	1	6,7
enterprises		1
(iii) Other financial liabilities	14,210	20
(iii) Other (inancial liabilities (b) Other current (labilities	1,125	1
(iii) Other financial liabilities [b) Other current flabilities [c] Provisions	1	1
(iii) Other financial liabilities (b) Other current flabilities	1,125	73,2



SOLARA

SOLARA ACTIVE PHARMA SCIENCES LIMITED

Regd. Office: No. 201 Devayrata, Sector 17, Vashi, Navi Mumbai 400 703.

Corp. Office: No 28, Sardar Patel Road, Guindy, Chennai - 600 032

STATEMENT OF STANDALONE UNAUDITED FINANCIAL RESULTS

Notes:

- 1 The above results were reviewed by the Audit Committee and approved by the Board of Directors of their meeting held on October 30, 2018. The statutory auditors have carried out limited review of the above results for the quarter ended September 30, 2018 and for the half year ended September 30, 2018.
- 2 The Company was incorporated on February 23, 2017 and its first financial year covered the period from February 23, 2017 to March 31, 2018. Further, the Company listed its equity shares on June 27, 2018. Accordingly, as the financial results for the quarter ending June 30 were prepared for the first time in accordance with Regulation 33 of the Securities and Exchange Board of India (Listing Obligations and Disclosures Requirements) Regulations, 2015 (the "Listing Regulations"), the results for the corresponding quarter and half year ended September 30, 2017 are not presented in these results.
- 3 The results for the financial year ended March 31, 2018 mainly comprises of the results of the following business that were acquired during the previous financial year.
 (i) The Company acquired the commodity API business and Human API business wef October 1, 2017 (the Appointed Date) under a Composite Scheme of Arrangement between the Company, Strides Shasun Limited (Strides) and Sequent Scientific Limited (Sequent), which was approved by the NCLT.

In accordance with the terms of the Scheme, the Company allotted 24,674,267 equity shares to the shareholders of Strides and Sequent, as a consideration for the transfer of the above businesses into the Company, in the raffic of 1 equity share of Rs. 10/- each of the Company for every 6 shares of Rs. 10/- each held by the shareholders of Strides, and 1 equity share of Rs. 10/- each of the Company for every 6 shares of Rs. 10/- each held by the shareholders of Sequent, on April 11, 2018, the effect of which was given in the financial statements for the financial year ended March 31, 2018 as on the Appointed Date of the Scheme.

The transfer of the above businesses into the Company during the previous financial year were accounted in accordance with the Ind AS notified under Section 133 of the Act, as on the Appointed Date of the Scheme, as per the requirements of the Scheme.

Upon the Scheme coming into effect, the investments in following entities, held by the respective businesses above, have also been transferred to the Company: Chemsynth Laboratories Private Limited, India

Sequent Penems Private Limited, India

Shasun USA Inc., USA

During the current quarter ended September 30, 2018, the initial accounting in respect of deferred tax on brought forward losses from this business acquisition has been finalised. Pursuant to this finalisation of initial accounting, the Company has restated the balance sheet as at March 31, 2018 in accordance with Ind AS 103 'Business Combinations', as a result of which, the deferred tax liability and goodwill as at March 31, 2018 have been reduced by Rs. 483 Lakhs pursuant to this adjustment.

(ii) Acquisition of R&D business from Sovizen Life Sciences Private Limited with effect from February 1, 2018.

4 Discontinued operations:

On May 19, 2018, the Board of Directors of the Company have approved for disposal of business operations at Mahad facility. On July 31, 2018, the company has completed the disposal of Mahad facility.

Results of discontinued operations:

(Rs. In Lakhs)

Si. No.	Parliculats	3 months ended	Preceding 3 months ended	Year to date ligures for current period ended	Previous Financial Year ended
l		30.09.2018	30.06.2018	30.09.2018	31.03.2018
-	Total Revenue	964	1,450	2,414	3,944
1	Total expenses	1,064	2,118	3,182	4,507
	I' '	(100)	(668)	(768)	(563)
1	Profit/(loss) before tax (1 - 11)	(,,,,		·	
	Tax expense				(563)
l v	Profit/(lass) from discontinued operations (III - IV)	(100)	(868)	(768)	(563)

- 5 On May 19, 2018, the Board of Directors of the Company have approved for investment by the Company in Strides Chemicals Private Limited. On August 31, 2018, the Company has entered into a share purchase agreement with Strides Pharma Sciences Limited and acquired 100% of the Investments in Strides Chemicals Private Limited for a consideration of Rs. 13,100 Lakhs.
- 6 Effective April 1, 2018, the Company adopted Ind AS 115 "Revenue from Contracts with Customers" using the cumulative catch-up transition method which is applied to contracts that were not completed as of April 1, 2018 (the "transition date"). The application of Ind AS 115 has resulted in decrease in retained earnings as at the transition date in respect of contracts that were not completed as at the said date by Rs. 940 Lakhs. Under the cumulative catch-up approach, the comparitives for the previous periods reported are not required to be restated and hence not comparable.
- 7 In the annual general meeting of the Company held on September 28, 2018, the shareholders have approved the Solara Employee Stock Option Plan, 2018 to create and grant from time to time in one or more tranches, options not exceeding 1,232,000 to employees as determined by the Board of Directors and the Nomination and Remuneration Committee.

HARMA S

OS * 03

- 8 The Company's operations relate to only one reportable segment viz Active Pharmaceutical Ingredient (API). Accordingly no separate disclosure of segment information is required.
- 9 Previous period figures have been regrouped to conform with the classification adopted in these financial results.

Place: Bengaluru Date: October 30, 2018

For and on behalf of board

Titesh Devendra Managing Director

SOLARA ACTIVE PHARMA SCIENCES LIMITED



Regd. Office: No. 201 Devavrata, Sector 17, Vashi, Navi Mumbai 400 703. Corp. Office: No 28, Sardar Patel Road, Guindy, Chennai - 600 032

STATEMENT OF CONSOLIDATED UNAUDITED RESULTS FOR THE QUARTER AND HALF YEAR ENDED SEPTEMBER 30, 2018

(Rs. in Lakhs except per share data)

				III EURIIS EXCEPT PET STIGIC GOTO,			
SI. No.	Particulars	Quarter ending 30.09,2018	Year to date ending 30.09.2018	Financial Year ending 31.03.2018			
		Unaudited	Unavdited	Audited			
	Continuing operations:						
}	Total income from operations	34,372	64,701	52,342			
2	Net Profit for the period (before tax and exceptional items)	1,018	1,943	583			
3	Net Profit for the period before tax (after exceptional items)	1,018	1,943	583			
4	Net Profit for the period after tax (after exceptional items)	955	1,880	597			
	Discontinued operations:						
5	Profit / (Loss) after tax from discontinued operations	(100)	(768)	(563)			
6	Other Comprehensive Income for the period	(14)	(23)	(20)			
7	Total Comprehensive Income for the period (4 + 5 + 6)	841	1,089	14			
8	Equity Share Capital	2,467	2,467	2,467			
9	Other Equity excluding Revaluation Reserve as shown in the Audited Balance Sheet	73,606	73,606	73,930			
.10	Earnings Per Share (of Rs. 10/- each) (for continuing operations) -						
	Basic (Rs.)	3.87	5.73	5.33			
	Diluted (Rs.)	3.87	5.73	5.33			
11	Earnings Per Share (of Rs. 10/- each) (for discontinued operations) -						
	Basic (Rs.)	(0.41)	(3.11)	(5.03)			
	Diluted (Rs.)	(0.41)	(3.11)	(5.03)			
12	Earnings Per Share (of Rs. 10/- each) (for continuing and discontinued operations) -						
	Basic (Rs.)	2.39	2.62	0.30			
	Diluted (Rs.)	2.39	2.62	0.30			

Notes:

- The above is an extract of the detailed format of Quarterly Financial Results filed with the Stock Exchanges under Regulation 33 of the SEBI (Listing and Other Disclosure Requirements) Regulations, 2015. The full format of the Quarterly Financial Results are available on the websites of the NSE Limited (www.nseindia.com), BSE Limited (www.bseindia.com) and at the Company's website (www.solara.co.in)
- 2 The above results were reviewed by the Audit Committee and approved by the Board of Directors at their meeting held on October 30, 2018. The statutory auditors have carried out limited review of the above results for the quarter ended and half year ended September 30, 2018.
- 3 The Company was incorporated on February 23, 2017 and its first financial year covered the period from February 23, 2017 to March 31, 2018. Further, the Company listed its equity shares on June 27, 2018. Accordingly, as the financial results for the quarter ending June 30 were prepared for the first time in accordance with Regulation 33 of the Securities and Exchange Board of India (Listing Obligations and Disclosures Requirements) Regulations, 2015 (the "Listing Regulations"), the results for the corresponding quarter and half year ended September 30, 2017 are not presented in these results.

4 Previous period figures have been regrouped to conform with the classification adopted in these financial results.

For and on behalf of board

Jiresh Devendra Managing Director

Place: Bengaluru

Date: October 30, 2018





WOW, SOLARA COIN 1855, 5-13-40 WELSOLARA HELICANDER (FOLIAIA IN SECTOROFIARMACE DETICALS

Solara announces Q2 & H1 FY19 Financial Results

Strong H1 revenue growth of 26% with operating EBITDA up by 56%

Bengaluru, India – October 30, 2018: Solara Active Pharma Sciences Ltd (Solara) (NSE: SOLARA; BSE Code: 541540), a leading Active Pharmaceutical Ingredient provider today announced financial results for the second quarter (Q2FY19) and six months (H1FY19) ended September 30th, 2018.

Commenting on the performance, **Jitesh Devendra, MD and CEO** said "We are happy to continue our growth momentum in the second quarter with a healthy QoQ and YoY revenue growth. Overall, in H1FY19, we grew 26% in revenues with a robust 56% growth in the operating EBITDA. We are building our future on a strong foundation of customer advocacy and resilient R&D, our cost improvement programs and foray into newer geographies. We remain excited about the opportunities that API space offers and are confident of delivering significant value."

The Key Highlights of the quarter are:

Q2 FY19	Q1 FY19	QoQ	Q2 FY18	YoY	HI FY19	H1 FY18	Change
3,437	3,033	13%	2,798	23%	6,470	5,136	26%
669	631	6%	451	48%	1,300	831	56%
19.5%	20.8%	-130 bps	16.1%	340 bps	20.1%	16.2%	390 bps
-111	-97		-22		-208	-22	
-63	-69	- / -	-17	,,	-132	2	
495	466	6%	412	20%	961	811	18%
14.4%	15.3%	-90 bps	14.7%	-30 bps	14.8%	15.8%	-100 bps
	FY19 3,437 669 19.5% -111 -63 495	FY19 3,437 3,033 669 631 19.5% 20.8% -111 -97 -63 -69 495 466	FY19 FY19 Q6Q 3,437 3,033 13% 669 631 6% 19.5% 20.8% -130 bps -111 -97 -63 -69 495 466 6%	FY19 FY19 QoQ FY18 3,437 3,033 13% 2,798 669 631 6% 451 19.5% 20.8% -130 bps 16.1% -111 -97 -22 -63 -69 -17 495 466 6% 412	FY19 FY19 QeQ FY18 YeY 3,437 3,033 13% 2,798 23% 669 631 6% 451 48% 19.5% 20.8% -130 bps 16.1% 340 bps -111 -97 -22 -63 -69 -17 495 466 6% 412 20%	FY19 FY19 QoQ FY18 YoY FY19 3,437 3,033 13% 2,798 23% 6,470 669 631 6% 451 48% 1,300 19.5% 20.8% -130 bps 16.1% 340 bps 20.1% -111 -97 -22 -208 -63 -69 -17 -132 495 466 6% 412 20% 961	FY19 FY19 QoQ FY18 YoY FY19 FY18 3,437 3,033 13% 2,798 23% 6,470 5,136 669 631 6% 451 48% 1,300 831 19.5% 20.8% -130 bps 16.1% 340 bps 20.1% 16.2% -111 -97 -22 -208 -22 -63 -69 -17 -132 2 495 466 6% 412 20% 961 811

Note:

- 1. The financial results above reflect the continuing business operations
- 2. Q2 FY18 and H1 FY18 financials are based on proforma financial statements

Financial Summary for Q2FY19

- Total Revenue was ₹ 3,437 Mn for Q2FY19 as compared to ₹ 3,033 Mn in Q1FY19, an increase of 13%.
- Operating EBITDA at ₹ 669 Mn for Q2FY19 as compared to ₹ 631 Mn during Q1FY19, an increase of 6%. This performance was impacted by ~ 130 basis point gross margin drop due to higher import prices on account of foreign exchange. On a constant currency, the Operating EBITDA was significantly higher in Q2FY19 over Q1FY19.
- Operating EBITDA Margin came in at 19.5% for Q2FY19 as against 16.1% in the corresponding period of previous fiscal.
- Reported EBITDA stood at ₹ 495 Mn as compared to ₹ 412 Mn during Q1FY18, an increase of 20%. The Reported EBITDA factors R&D spent of ₹ 111 mn and ₹ 63 mn forex impact.

Financial Summary for H1FY19

- Total Revenue was ₹ 6,470 Mn for H1FY19 as compared to ₹ 5,136 Mn in H1FY18, an increase of 26%
- Departing EBITDA stood at ₹ 1,300 Mn as compared to ₹ 831 Mn during H1FY18, an increase of 56%
- Operating EBITDA Margin at 20.1% for H1FY19 as against 16.2% in H1FY18
- Reported EBITDA stood at ₹ 961 Mm as compared to ₹ 811 Mm during H1FY18, an increase of 18%. R&D spent of ₹ 208 mm up by 9x on H1FY18.



Board Update

Ron de Vrics has been appointed as Independent Director of the Company. At Solara, Ron will enable a strategic oversight on the company's future business plans and growth initiatives. Ron brings to the Board his rich experience of over two decades in the API Industry. In his professional stints, he has held several positions in Gist-Brocades/DSM Netherlands, Royal DSM NV, India, and DSM Sinochem Pharmaceuticals, Singapore. He has been responsible for the global API operations, manufacturing and sourcing strategies, R&D, SHE, Quality/c-GMP, Regulatory Affairs, asset strategies and continuous improvement programs.

EBITDA Reconciliation:

Particulars	Q2 FY19	Q1 FY19
Profit/(loss) before exceptional items and tax as per SEBI reporting (Continuing Operations)	102	93
Add: Depreciation and Amortization and Finance costs	393	373
Consolidated Reported EBITDA as per press release	495	466
All figures in tinn for continued operations	. , ,	

Earnings Call with Investors

The Company will conduct an Earnings call at 3 PM IST on October 30th, 2018 where the Management will discuss the Company's performance and answer questions from participants. To participate in this conference call, please dial the numbers provided below ten minutes ahead of the scheduled start time. The dial-in numbers for this call are +91 22 6280 1346 or +91 22 7115 8247. Other numbers are listed in the conference call invite which is posted on our website. Please note that the transcript of the conference call will be uploaded on the Company website in due course.

About Solara

Solara Active Pharma Sciences Ltd (BSE-541540, NSE-SOLARA) headquartered in Bengaluru, India offers a basket of diversified, high-value Commercial APIs and Contract manufacturing services in over 75 countries. It has a manufacturing base comprising five globally compliant API facilities, with approvals including the USFDA, EU GMP and PMDA in Japan.

Investor / Analyst contact

Statutory and corporate affairs

Dikshita Jain

Christensen Investor Relations

☑ djain@christensenir.com

① +91 22 4215 0210

Murali Krishna S Raghavan. V ⊠ investors@solara.co.in ② +91 44 4344 6700

Disclaimer: Certain statements in this document that are not historical facts are forward-looking statements. Such forward-looking statements are subject to certain risks and uncertainties like government actions, local, political or economic developments, technological risks, and many other factors that could cause actual results to differ materially from those contemplated by the relevant forward-looking statements Solara Active Pharma Sciences Ltd will not be in any way responsible for any action taken based on such statements and undertakes no obligation to publicly update these forward-looking statements to reflect subsequent events or circumstances.

























E S

(ey Highlights for Q2FY19



We are happy to continue our growth momentum in the second quarter with a healthy QoQ and YoY revenue growth. Overall, in H1FY19, we grew 26% in revenues with a robust 56% growth in the operating EBITDA. We are building our future on a strong foundation of customer advocacy and resilient R&D, our cost improvement programs and foray into newer geographies. We remain excited about the opportunities that API space offers and are confident of delivering significant value."

Jitesh Devendra, MD and CEO

Quarterly Update(QoQ)

- Total Revenue was ₹3,437 Mn for Q2FY19 as compared to ₹3,033 Mn in Q1FY19, an increase of 13%.
- Operating EBITDA at ₹669 Mn for Q2FY19 as compared to ₹631 Mn during Q1FY19, an increase of 6%. Operating EBITDA Margin came in
 - at 19.5% for Q2FY19 as against 20.8% for Q1FY19.
- Reported EBITDA stood at ₹495 Mn as compared to ₹466 Mn during Q1FY19, an increase of 5%.
- The Reported EBITDA factors R&D spent of ₹111 mn and ₹63 mn forex impact.

during Q2FY18, an increase of 20%

Reported EBITDA stood at ₹495

Mn as compared to ₹412 Mn

H1 FY19 Update(YoY)

Quarterly Update(YoY)

 Total Revenue was ₹6,470 Mn for H1FY19 as compared to ₹5,136 Mn In H1FV18, an increase of 26%

Mn in Q2FY18, an increase of 23%

Q2FV19 as compared to ₹2,798

umped significantly by 48% over

7451 Mn during QZFY18

Operating EBITDA at ₹669 Mn

Total Revenue was ₹3,437 Mn for

- Operating EBITDA stood at ₹1,300 Mn as compared to ₹831 Mn during H1FY18, an increase of 56%
- Operating EBITDA Margin at 20.1% for H1FY19 as against 16.2% in H1FY18

Operating EBITDA Margin came in

at 19.5% for Q2FY19 as against

16.1% in the corresponding period


of previous financial.

Reported EBITDA stood at ₹961
 Mn as compared to ₹811 Mn
 during H1FY18, an increase of 18%

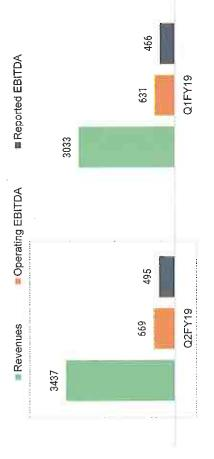


2FY19 Performance - QoQ

Financial Highlights



Quarterly Trend



Key Highlights


- Continued momentum in the new products offtake with steady growth in the base business
- Operating margins were impacted by ~ 130 basis point gross margin drop due to higher import prices on account of foreign exchange. On a constant currency, the Operating EBITDA was significantly higher in Q2FY19 over Q1FY19.
 - R&D efforts on track with focus on new product development and cost improvements. We filed 1 new USDMF and 8 DMFs for existing products in new markets. Forex impact of ₹63mn as against ₹69mn in the previous quarter. This is likely to come down further with our proactive treasury strategies.

Figures in ₹mn, unless a % or stated otherwise. All financial numbers are for the continuing business

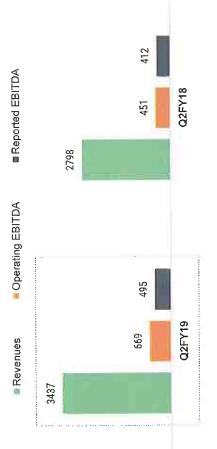


Q2FY19 Performance - YoY

Financial Highlights



Quarterly Trend



Key Highlights

- From a geography standpoint, the regulated markets contributed 77% of sales for the quarter.
- Operating EBITDA improvement over previous year on account of new product launches & growth in base business
 - 5x increase in investments in R&D for new product development and cost improvement initiatives
- Forex impact of ₹63mn affected the reported EBITDA , significantly higher than Q2 of the previous year

Figures in ₹mn, unless a % or stated otherwise. All financial numbers are for the continuing business



H1FY19 Recap

H1FY19 Review

2	Particulars	H1FY19	H1FY18	Change
Revenue		6,470	5,136	26%
Operating EBITDA	ЕВІТОА	1,300	831	26%
Operating	Operating EBITDA Margins	20.1%	16.2%	390 bps
R&D Cost		-208	-22	
Exchange	Exchange gain/(loss)	-132	64	
EBITDA		961	811	18%
EBITDA Margins	argins	14.8%	15.8%	-100 bps

Key Balance Items

Balance sheet items	Mar'18	Sep'18
Shareholders' funds	7,640	7,607
Less: Goodwill	-3,634	-3,586
Networth	4,006	4,021
Term Loan	3,027	3,376
Working Capital	3,302	3,419
Less: Cash	-470	77-
Net Borrowings	5,859	6,719
Sources of Funds	9,865	10,740
Net Tangible Fixed Assets	6,703	7,908
Net Non-current Assets	1,068	644
Net Current Assets	2,093	2,188
Application of Funds	9,865	10,740

Key Highlights

- Growth in Revenue by 26% due to continued growth in base business & new product launches.
- Operating EBITDA up by 56% due to price increase; volume growth and cost improvement program 9x growth in R&D investments to develop new products and product robustness. Filing run-rate anticipated at 10-12 APIs/year
- Detit increased by ₹860 Mn (Exchange rate impact of ₹143 Mn and GST refunds due for ₹540 Mn)
 Detit in forex loan component has reduced from \$38 Mn in March18 to \$20 Mn in Sep¹18. These measures will counter the volatile currency environment.

Figures in ₹mn, unless a % or stated otherwise. All financial numbers are for the continuing business



API only business model with large scale infrastructure, wide products and established customer relationships

Capabilities

handling of catalytic hydrogenation, hydride reductions, organometallic reactions, hazardous reactions amongst others Complex chemistry capabilities including

Infrastructure 5 Globally compliant API and diversified facilities with capacity over 1600kl

thereby limiting pricing pressure in the long term and creating capacities after assuring Consciously favoring value over volumes Orientation

demand

Research

Pipeline of 20+ products under different stages of development

Market Presence

regulated market sales and 100+ Filings Presence in 75+ countries,75%+

Compliance

with zero 483s in last 2 USFDA audits compliance, consistency and quality Commitment to highest levels of



Solara- 5 years perspective



Business Continuity

Portfolio of new products and new customers to augment current base and enable steady growth



Worldwide Presence

growth territories



company with focus on highly Well on its path to become a leading pure-play API compliant business

operations and customer

advocacy

Robust Product base Constant stream of revenue from new product validations



Best Customer Connect Organization Focus to win with customer delight as the primary goal





Thank you

REGISTERED OFFICE

Sector 17, Vashi,
Navi Mumbai - 400 703.
Tel.: +91 22, 2789 2924.
Fax No. +91 22, 2789 2942.
Email: investors@solara.co.in
Website: www.solara.co.in
CIN: U24230MH2017PLC291636

Sard & 4th Floor, Batra Centre, No.28, Sardar Patel Road, Gundy, Chennal - 600 032 Tel.: +91 44 4344 \$700 / 2220 7500 Fax No. +91 44 2235 0278



October 30, 2018

Solara Active Pharma Sciences Limited

"Batra Centre"

Communication Address:

No. 28, Sardar Patel Road, Post Box 2630

Guindy, Chennai - 600 032, India Tel: +91 44 43446700, 22207500

Fax: +91 44 22350278

The BSE Limited Phiroze Jeejeebhoy Towers Dalal Street, Mumbai - 400 001

Scrip Code: 541540

The National Stock Exchange of India Limited Exchange Plaza, Bandra-Kurla Complex Bandra (E), Mumbai - 400 051

Scrip Code: SOLARA

Dear Sir / Madam,

Sub: Outcome of Board Meeting - Appointment of Director

Pursuant to Regulation 30 of SEBI (Listing Obligations and Disclosure Requirements) Regulations, 2015, we wish to inform you that the Board of Directors meeting held today appointed Mr. Ronald Tjeerd De Vries as Additional Director and Independent Director of the Company for a period of five years with effect from October 30, 2018.

Mr. Ronald Tjeerd De Vries is a Post Graduate in Chemical Engineering. He has over 20 years of experience in the Corporate Sector. Presently he is the Managing Director of RDV Consulting based at Singapore and New Zealand.

Mr. Ronald Tjeerd De Vries is not related to any other Director of the Company.

You are requested to take the same on record.

Thanking you,

Yours faithfully,

For Solara Active Pharma Sciences Limited

S. Murali Krishna

Company Secretary

ARMA